



Bespoke High Security PVC-u Entrance Doors

The Brett - see page 16

Introduction

Ultimate Bespoke PVC-u Doors are a range of 25 versatile PVC-u door styles, thoughtfully designed to emulate the aesthetic character of timber doors but with the added security benefits and low maintenance qualities that modern day living demands.

In addition to smooth white finish, you can choose from a range of natural look woodgrain and coloured foil exterior finishes or alternatively Ultimate Bespoke Doors can be spray painted to any RAL colour of your choice.

4 simple steps to create your very own entrance...

Choose a style from the 25 versatile designs

2

Choose a door colour from our range of standard finish options or select the RAL colour of your choice for spray painting

3

Choose your combination of glass/panel designs

Choose from our range of fully suited door furniture to complete your individual door design



contents

The Lavenham	Pg 4
The Ixworth	Pg 8
The Ixworth 2	Pg 10
The Sudbury	Pg 11
The Assington	Pg 12
The Newton	Pg 14
The Brett	Pg 16
Door Furniture	Pg 18
Door Security	Pg 19
Featured Midrail	Pg 20
Colour Options	Pg 22
Glazing Options	Pg 24
Style Selector	Pg 26



The Lavenham

Often, it's important to maintain a particular style when replacing an entrance door, something that will blend sympathetically but also enhance your property.

Many of the door styles that we have traditionally seen in timber can now be replicated in woodgrain effect PVC-u.

The Lavenham style, like many others across the range is a great example of how using different combinations of glass and panelling will result in a completely different look each time, whilst keeping to the base Lavenham layout.

Rich, elegant period door colours give a traditional design yet more authenticity and to complete the grand finish choose from a range of exquisite door furniture.

> Customer supplied own bespoke glass units (similar designs available).





227 ñ 0 34 The Lavenham



Ultimate Bespoke PVC-u Doors can offer an exterior woodgrain or coloured foil finish so they look and feel like wood but without the same level of maintenance required.

Choosing a fresh white internal finish provides a neutral backdrop to your interior decor.

Antique Black ironmongery completes the timber look, perfect for period style properties.







The Ixworth 2

10

Beauty is in the detail and with that in mind the Ixworth 2 was created as a natural progression from The Ixworth. Here 2 vertical mullions are featured instead of the one central mullion on the Ixworth. 575

The Sudbury door follows a more classic layout and as such is one of the more versatile options in terms of its suitability for a wide spectrum of property styles.

You may choose to stick to a simple, minimalist look using clear or perhaps etched glass or alternatively add a splash of colour and creativity choosing from a vast range of available decorative glass options.









The Sudbury

Left and above: Customer supplied own bespoke glass units (similar designs available).



The Assington

Make a bold statement with the Assington style door, the striking panel layout with central glass results in a strong and balanced design.

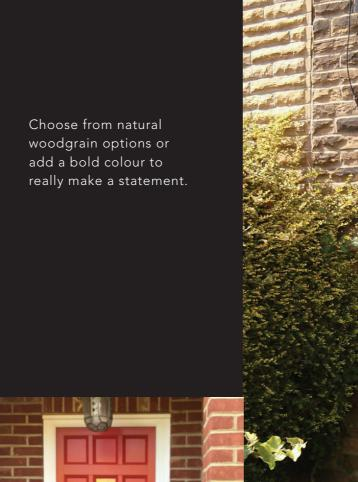




The ovolo detailing around the frame combined with a realistic woodgrain texture provides a finish that looks and feels just like timber.

T

T






The Newton

Another popular choice from the complete range of 25 styles is The Newton.

Retaining classic features on your property may be important. This elegant style, with its exaggerated proportions is often used in conjunction with a vertical glass design to create a really strong identity.





The large glass surface area on The Newton door enables light to flood in, the perfect solution to an otherwise dark hall way.











Although many designs in the range are suited to period properties, The Ultimate Bespoke PVC-u Door Collection also includes a series of contemporary styles, none more contemporary than the Brett.





The Brett

0

With either clear or etched glass the Brett style immediately offers a clean, modern look, particularly when used with one of the more contemporary frame colours such as the Grey, Black or Irish Oak above.

Door Handle Options



Chrome

Satin

Bronze

Antique Black

Bull Ring Knockers

Great design is all about the detail.

Our specialist range of Bull Ring Knockers will provide the finishing touches and all important kerb appeal. This functional yet aesthetically pleasing knocker is available in the same finish options as the door handles and letter boxes shown overleaf.







White

Black

Graphite









Bronze

Ornate Door Knobs

This elegant range is available in both Polished Chrome and Polished Brass.

(Please note:- These options are not a match for door handles and letter boxes shown)



Umbrella Knob Polished Chrome



Dome Knob Polished Brass

Door Security

For your security, Ultimate Bespoke Doors are fitted with a robust 12/14 point multi-lock.

Ultimate 12/14 Point Lock

2 x top and bottom shoot bolts.

3 x outer/inner facing hook locks.

2 x dead locks.

1 x centre locking latch.

4/6 x roller cams (dependent on door height).

Plus 2 x Optional Anti-jemmy Hinge Bolts

Shoot Bolts



Hook & Dead Locks

Compression **Rollers Cams**

Anti-jemmy Hinge Bolts (Optional)

Hinges (other finishes available)

Yale

To prevent cylinder manipulation, Ultimate doors are fitted with a 3 star high security Yale cylinder, and for convenience all doors are supplied with 5 keys as standard.



theu Partnership secured with Yale

Townhouse Lock Option

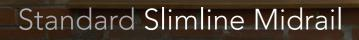
As an alternative to the standard locking system, you may wish to consider our townhouse lock option.

The townhouse lock is completed with a traditional escutcheon finger pull.

This option also includes the high security cylinder as detailed above.









Deep Featured Midrail

Optional Deep Featured Midrail

Ultimate Bespoke Doors are engineered with a slimline midrail as standard in order to achieve equal sight lines and proportions across the range of styles.

However, a number of styles in the collection have been designed to closely emulate traditional timber doors and are therefore best suited to include the new Deep Featured Midrail option. Deeper in proportion, this option is more in keeping with the appearance of typical timber door designs.





Choose a profile type and finish from our extensive range...

You can choose to have your new door made in either fully bevelled or fully ovolo shaped profile, or if you prefer you can choose our Heritage style option that combines an ovolo frame with a bevelled door.

This can be determined simply by aesthetic preference or perhaps to match windows in the property.

Your choice will also influence the finishes available within each option as shown right.



HERITAGE STYLE







Due to possible variations in the printing process, please refer to physical colour swatches for an accurate representation of these finish options.

*Red, Green and Blue not available on door outerframe (available on opening in/out door sash only). Deep Feature Midrail not available with Red, Green and Blue options.

...or select any colour of your choice

If you would like a colour that is not within our range of woodgrain foils, we can arrange to have your door spray painted in the colour of your choice. Once you have selected your desired colour from the vast palette available, the specialist coating will be applied to the woodgrain foil.

You can choose to have the colour applied to both the inside and outside faces of the door or outside only leaving a fresh white internal finish.

Your Style... Your Colour... Your Door



Specialist coatings combined with proven application methods, provide a finish that is tough, durable and protected against all weather conditions.





23

Glazing

Often entrance door design is dictated by the need for extra light, or the desire to retain the original period design.

Our door range not only gives you a terrific choice of colours and designs but the flexibility of our glazing options allow you to either 'go create' a new look or stay classic and authentic.

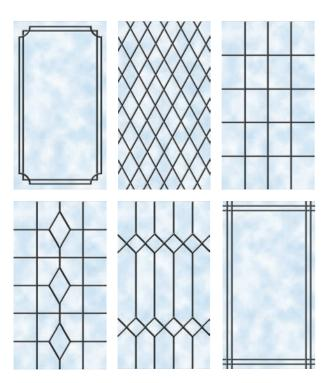
The options are simply vast and include plain glass, obscured, coloured, etched glass, leaded and bevelled designs. All of these include a multitude of variations so you are sure to find something to suit the style of your door and property.



SD3G bevelled glass and lead combination



SD14G elegant clean lines achieved with an etched glass design




Lead patterns can really help to accentuate period features.

Ali-lock Authentic External Georgian Bar

Our authentic Ali-lock Georgian Bar design will instantly create the period look. Because the bars are fixed to full length aluminium backing strips, there is no risk of the bars warping or bending. heultimate collection EXCLUSIVE





Decorative Glazing

Coloured and bevelled glass designs can offer a traditional appearance, whilst more simplistic etched glass designs give a contemporary look.

The dimensions of these glass patterns can be adapted to suit the style of your chosen door with half, dual, and full height glazed panels.

You may wish to personalise your home further by having your house number etched or bevelled within the design.



Half Glazed Panels

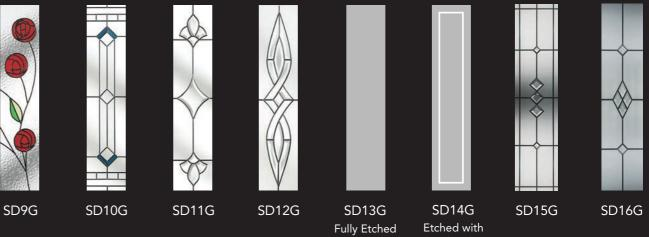


Full Height Glazed Panels



Etched house number





clear border*

The above designs are for guidance only, please speak to your consultant for advice on the full range of options. The above designs are for 28mm double glazed units with any bevels attached to clear glass combined with a backing glass of choice. *SD14G Etched background with 15mm wide clear border positioned 25mm from visible edge of glass.

Style Selector





Yeldham





Melford



Sudbury



Newton



Nayland



Kersey



Pebmarsh



lxworth



Ixworth 2



Boxford



Belchamp



Stour



Hedingham



Gosfield



Assington



Depden







Lavenham



Colne



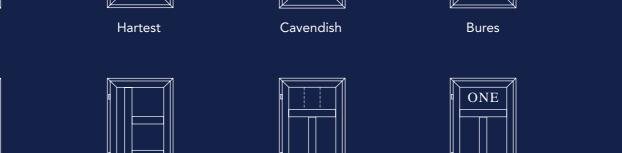
Brett



Polstead

ONE

Hadleigh





Bespoke High Security PVC-u Entrance Doors

www.theultimatecollection.uk